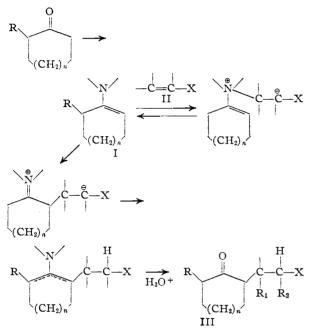
via their pyrrolidine enamines (I) to further scrutiny.

With respect to the introduction of alkyl groups α to a carbonyl two reactions may be distinguished: The first utilizes alkyl halides, and the second employs reactive α,β -unsaturated nitriles, esters, ketones, etc. (II, X = CN, CO_2R , $O = C - R \dots$). The important practical difference between these two reactions is that the undesirable N-alkylation of the enamine is *reversible* in the case of the latter which is therefore the more general reaction.



We have in fact found it of wide applicability to cyclic and acyclic ketones, as well as aldehydes, provided the carbonyl compound has at least one α methylene group. The following examples will illustrate the usefulness of the new method:²

From cyclopentanone³ were obtained the follow-ing alkylated ketones: III (n = 0, R = H): $R_1 =$ $R_2 = H, X = CN; b.p. 144-147^{\circ}$ (13 mm.), in 65% yield with acrylonitrile^{4a}; $R_1 = R_2 = H, X =$ CO₂CH₃; b.p. 127-130° (11 mm.), in 55% yield with methyl acrylate.4ª

From cyclohexanone,³ the following ketones III (n = 1, R = H) were formed: $R_1 = R_2 = H, X = CN$, in 85% yield with acrylonitrile^{1,4b}; $R_1 = R_2 = R_2$ H, X = CO₂CH₃; b.p. 134–137° (11 mm.), in 65% yield with *methyl acrylate*^{4b}; R₁ = CH₃, R₂ = H, X = CO₂C₂H₅; b.p. 165–170° (18 mm.), in 56% yield with *ethyl crotonate*⁵; R₁ = H, R₂ = CH₃, X = CO₂CH₃; b.p. 148–150° (18 mm.), in 81% yield with methyl methacrylate.5

From 2-methylcyclohexanone 42% III (n = 1, $R = CH_3$, $R_1 = R_2 = H$, X = CN), b.p. 132–133° (2 mm.), was obtained with acrylonitrile.5,6 Similarly, 2- β -cyanoethylcyclohexanone gave, in only

(2) Boiling points or melting points are given for all new compounds. Analyses of these and/or their derivatives were satisfactory.

- (3) Via the pyrrolidine enamine.
- (4) Refluxing in dioxane-(a) 16 hours, (b) 3 hours (5) Refluxing for 36 hours in dimethylformamide.

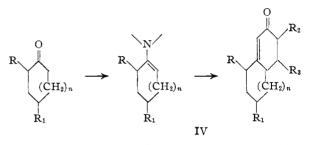
(6) Note that alkylation of an α -substituted cyclohexanone gives further alkylation on the α' -methylene by this method.

fair yield, III $(n = 1, R = CH_2CH_2CN, R_1 =$ $R_2 = H, X = CN$), b.p. 190–195° (1 mm.).^{5,6} From cycloheptanone could similarly be ob-

tained III $(n = \hat{2}, R = R_1 = R_2 = H, \check{X} = CN),$ b.p. 140–145° (10 mm.).

In the same manner, the N-methyl-N-cyclohexyl enamine of 2-heptanone and acrylonitrile4a yielded 45% of 3- β -cyanoethyl -2-heptanone, b.p. $145-147^{\circ}$ (11 mm.) while from the enamine of heptaldehyde, acrylonitrile produced 50% of 2- β -cyanoethylhept-aldehyde, b.p. 145–148° (12 mm.).^{4a}

The reactions of pyrrolidine enamines with α,β unsaturated ketones such as methyl vinyl ketone and its homologs proved especially interesting: The product in this case is initially of type III $(X = O = C - CH_8)$, but this intermediate under-goes cyclization and loss of pyrrolidine which then reacts with the resulting octalone (IV) to form its enamine. This relatively stable enamine can be decomposed to IV by refluxing with acetic acid-sodium acetate.7 The following examples will give an idea of the scope of this new reaction (equimolar amount in dioxane at room temperature, unless otherwise noted)



From cyclohexanone³ were obtained: With methyl vinyl ketone (4 hr.), 75% IV (n = 1, R = R₁ $= R_2 = R_3 = H$). With methyl isopropenyl ketone (14 hr. at reflux), 66% IV (n = 1, $R = R_1 = R_3 =$ H, $R_2 = CH_3$). With ethyl acetylacrylate (14 hr.), 75% IV (n = 1, $R = R_1 = R_2 =$ H, $R_3 = CO_2C_2$ -H₅), m.p. $50-52^\circ$.

From 4-hydroxycyclohexanone benzoate³ and MVK (10 hr. in dimethylformamide) 51% IV (n = 1, $R = R_2 = R_3 = H$, $R_1 = C_6 H_5 COO$, m.p. 110-112°.

From 2-methylcyclohexanone³ and MVK (14 hr.)

56% IV $(n = 1, R_1 = R_2 = R_3 = H, R = CH_3)$. From cyclopentanone³ and MVK (14 hr.) 42% IV $(n = 0, R = R_1 = R_2 = R_3 = H)$.⁸

(7) Cf., F. W. Heyl and M. E. Herr, This Journal, 75, 1918 (1953).

(8) Compare the alternate method of synthesis, V. Prelog and M. Zimmermann, Helv. Chim. Acta, 32, 2360 (1945).

CHANDLER LABORATORY	GILBERT STORK
Columbia University	Hans K. Landesman
New York 27, New York	

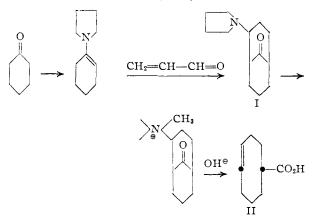
RECEIVED AUGUST 31, 1956

A NEW RING ENLARGEMENT SEQUENCE

Sir:

We have found a new method of ring enlargement which leads from a ketone to an unsaturated cyclic acid with two more carbon atoms. This is illustrated below with cyclohexanone.

Reaction of the pyrrolidine enamine of cyclohexanone with one equivalent of acrolein in dioxane, initially at 0°, gave 75% of I, b.p. $125-127^{\circ}$ (0.5 mm.); picrate, m.p. $171-172^{\circ}$ (found: C, 52.42; H, 5.51). I could be reduced in 72% yield by the Wolff-Kishner method to the corresponding desoxo compound, b.p. $145-147^{\circ}$ (15 mm.); *picrate*, m.p. 147- 148° (found: C, 54.33: H, 6.11).



The methiodide of I was transformed, on heating with aqueous base, to 4-cycloöctenecarboxylic acid (II), b.p. $118-120^{\circ}$ (0.4 mm.); amide, m.p. $201-202^{\circ}$ (found: C, 69.89; H, 9.63). Catalytic reduction of II gave the known cycloöctanecarboxylic acid.¹

In a similar manner, the pyrrolidine enamine of cyclopentanone and acrolein led after one hour at room temperature to 55% of bicyclic aminoketone, b.p. $110-115^{\circ}$ (0.5 mm.): *picrate*, m.p. $180-181^{\circ}$ (found: C, 51.31; H, 5.39). This gave, *via* its methiodide, 4-cycloheptenecarboxylic acid, m.p. $65-67^{\circ}$ (found: C, 68.38; H, 8.70). It is presumed that the new reaction will be applicable to substituted cyclic ketones and also to substituted acroleins. This point will have to be established.

(1) This was compared as its amide by mixed melting point with a sample kindly supplied by Prof. A. C. Cope: A. C. Cope and H. O. Van Orden, THIS JOURNAL, 74, 175 (1952).

CHANDLER LABORATORY GILBERT STORK COLUMBIA UNIVERSITY HANS K. LANDESMAN NEW YORK 27, N. Y.

RECEIVED AUGUST 31, 1956

LOCATION OF THE SIXTH HYDROXYL GROUP IN OUABAGENIN

Sir:

On the basis of evidence summarized recently¹ the positions (1, 3, 5, 14, and 19) of five of the six hydroxyl groups of ouabagenin may be regarded as firmly established. The location of the sixth (secondary) hydroxyl function has remained unsettled, although certain observations of Tschesche and Snatzke² suggest that this group is attached at C.11 (α) in agreement with a tentative proposal advanced some years ago by Fieser and Newman.³

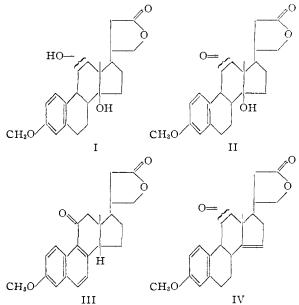
K. Florey and M. Ehrenstein, J. Org. Chem., 19, 1174 (1954);
R. P. A. Sneeden and R. B. Turner, THIS JOURNAL, 77, 130 (1955);
Ch. Tamm, Helv. Chim. Acta, 38, 147 (1955).

(2) R. Tschesche and G. Snatzke, Ber., 88, 1558 (1955).

(3) L. F. Fieser and M. S. Newman J. Biol. Chem., 114, 705 (1936); see also C. Mannich and G. Siewert, Ber., 75, 737, 750 (1942).

We have now obtained definitive evidence in support of the C.11 assignment.

Oxidation of the diol I, obtained in the earlier investigation,¹ with the chromium trioxide-pyridine complex furnishes a ketol (II), m.p. 189–191°, $[\alpha]D + 182^{\circ}$ (c 1.34, acetone), λ_{max} . 2.80, 5.62, 5.80 μ , (Anal. Calcd. for C₂₃H₂₈O₅: C, 71.85; H, 7.34. Found: C, 71.60; H, 7.54). The ultraviolet spectrum of II (λ_{max} . 276, 284 m μ , ϵ 1626, 1522) shows only anisole absorption, and the absence of a conjugated carbonyl system in this substance is



further established by the position $(5.80 \ \mu)$ of the ketonic absorption band in the infrared. The suggestion of Djerassi and Ehrlich⁴ that the hydroxyl group in question may occupy the 6-position in ouabagenin is thereby excluded.

Palladium dehydrogenation of II at 260° proceeds with concomitant loss of the 14-hydroxyl group, and yields a product (III), m.p. 260.5- 262.5° , $[\alpha]_{D} + 159^{\circ}$ (c 0.97, chloroform), (Anal. Calcd. for C23H24O4: C, 75.80; H, 6.64. Found: C, 75.91; H, 6.91), the ultraviolet absorption of which $(\lambda_{\text{max}}, 220, 246, 312, 348 \text{ m}\mu, \log \epsilon 4.75, 4.56,$ 3.94, 3.63) is virtually indistinguishable from that of cis-3-methoxy-11-ketoequilinane (λ_{max} 220, 246, 312, 348 m μ , log ϵ 4.79, 4.60, 3.93, 3.64), synthesized in an unambiguous manner by Eglinton, Nevenzel, Scott and Newman.⁵ Compound III can also be obtained by dehydrogenation of IV, m.p. 236–242 $^\circ$ (dec.), $[\alpha]\mathbf{\tilde{p}} + 270^{\circ}$ (c 1.01, chloroform), $\lambda_{\text{max.}} 276$, 284 mμ, ε 1559, 1471, (Anal. Calcd. for C₂₃H₂₆O₄: C, 75.38; H, 7.15. Found: C, 75.15; H, 7.24), which was prepared from I by acetylation and dehydration,¹ hydrolysis and oxidation with the chromium trioxide-pyridine complex.

There can be no doubt that the chromophoric systems present in III and in *cis*-3-methoxy-11-ke-toequilinane are the same. This evidence estab-

(4) C. Djerassi and R. Ehrlich, J. Org. Chem., 19, 1351 (1954).

(5) G. Eglinton, J. C. Nevenzel, A. I. Scott and M. S. Newman, *Chem. and Ind.*, 686 (1953); THIS JOURNAL. **78**, 2331 (1956). We are indebted to Professor Newman for samples of *cis*- and *trans*-3-methoxy-11-ketoequilinane for direct spectral comparison with III.